**IJPPR** INTERNATIONAL JOURNAL OF PHARMACY & PHARMACEUTICAL RESEARCH An official Publication of Human Journals



Human Journals **Research Article** July 2017 Vol.:9, Issue:4 © All rights are reserved by Dr. Vaishali Thakare et al.

# Effect of Vitamin D Supplementation in Systemic Hypertension in Tertiary Care Teaching Hospital, Navi-Mumbai



## Dr. Vaishali Thakare\*, Dr. P. Yadav, Dr. Lily Dubey

Dr. D. Y. Patil Medical College, Nerul, Navi-Mumbai

Submission:	5 July 2017
Accepted:	12 July 2017
Published:	25 July 2017





www.ijppr.humanjournals.com

**Keywords:** Vitamin D, Systemic Hypertension, Tertiary Care, Blood pressure, vitamin D deficiency

#### ABSTRACT

Introduction: There is a growing body of evidence that shows a link between hypertension and vitamin D deficiency. Vitamin D is said to have several pleiotropic actions, including a strong influence on cardiovascular system. Blood pressure (BP), lipid profile, glycemic pattern, inflammatory state and cardiometabolic risk are inversely associated with plasma vitamin D values. Studies suggest that low vitamin D levels are associated with a higher risk of hypertension but randomized controlled trials showed mixed effects of vitamin D supplementation on blood pressure (BP). Material and methods: The study was conducted in the tertiary care teaching hospital, in outpatient Department of General Medicine in 104, hypertensive subjects with vitamin D deficiency. The patients received both antihypertensive as well as Vitamin D supplementation i.e. Vitamin D3 - 60,000 IU once a week for 6 week in the morning. Results: The present study noted a statistically significant fall in systolic blood pressure in group 2 from 142.6 $\pm$  1.92 to 139.1  $\pm$ 2.1\*(p<0.05). Group 2 patients showed an insignificant fall in diastolic blood pressure from  $82.5\pm$  2.6 to  $81.0\pm$  2.9. Conclusion: From the above study it is clear that Vitamin D supplementation has a role in the regulation of blood pressure.

#### **INTRODUCTION**

Hypertension, also known as high blood pressure, is a major modifiable risk factor for heart disease and stroke. Elevated blood pressure is an independent risk factor for coronary heart disease, stroke, congestive heart failure, and chronic renal disease. It is associated with high mortality rate, accounting for an estimated 14% of cardiovascular deaths worldwide and 18% of deaths in high income countries (Vitamin D and hypertension). However, despite advances in medical treatment and public campaigns to reduce the prevalence of hypertension, the disease remains a significant cause of health problems with huge health impacts mainly due to limited knowledge of risk factors related to the condition. Hypertension has many etiological factors, which include age, race, family history, obesity, sedentary lifestyle, using tobacco, high salt intake, stress, and consumption of alcohol in a larger quantity (1). Interestingly, there is a growing body of evidence that shows a link between hypertension and vitamin D deficiency. Vitamin D is known for its role on the bone and calcium-phosphorus metabolism, but in the last years, a rising number of observations have highlighted several pleiotropic actions, including a strong influence on cardiovascular system (2,3). Blood pressure (BP), lipid profile, glycemic pattern, inflammatory state and cardio-metabolic risk are inversely associated with plasma vitamin D values (4-10). Observational studies suggest that low vitamin D levels are associated with a higher risk of hypertension but randomized controlled trials showed mixed effects of vitamin D supplementation on blood pressure (BP). If vitamin D supplementation lowers blood pressure, its widespread use could have major public health benefits. Hence we aim to evaluate whether vitamin D supplementation is effective to reduce blood pressure in hypertensive patients.

#### Aims and objectives

To study the effect of Vitamin D3 Supplementation on Blood pressure in Hypertensive subjects.

# MATERIAL AND METHODOLOGY

The study was conducted in the tertiary care teaching hospital, in outpatient Department of General Medicine.

# Study period -

This study was conducted from for a period of 1 year, after getting clearance from the Institutional ethics committee.

# Sample size –

104 hypertensive subjects with vitamin D deficiency were enrolled in the study after taking an informed consent.

# **Inclusion criteria**

Patients of either sex between 30-70 years with hypertension (SBP<170mm of Hg and Diastolic <110 mm of Hg) with vitamin D deficiency together (<20nmol/L) willing to give informed consent.

# **Exclusion criteria**

Patients with other comorbid conditions like Diabetes Mellitus, hepatic or renal disease, hyperparathyroidism and hypercalcaemia, previously taken any form of vitamin supplementation, bisphosphonates or hormone replacement therapy and history of smoking, alcoholism or tobacco use were excluded from the study.

# **Study Design**

Enrolled patients were randomized in two groups.

# Group 1:

Included 50 patients who have received antihypertensive treatment only.

# Group 2:

Included 54 patients who have received both Anti-hypertensive as well as Vitamin D supplementation i.e. Vitamin D3 - 60,000 IU once a week for 6 weeks in the morning

# Following baseline investigations were done.

• Routine Complete blood count

- Renal function test serum : serum Creatinine & Serum Urea
- Serum Vitamin D3. Baseline and after 6 weeks in method
- Liver function test
- Complete general examination & blood pressure measurement

## **Blood sample collection**

The samples were taken between 06:00 am and 10:00 am after a 12-h fasting. Serum 25OHD3 and 1,25-(OH)2 D3 were measured by RIA.

## **Blood pressure measurement-**

Regular follow up for blood pressure measurement was done in Outpatient department every week. The blood pressure recordings were done by the same physician in all subjects.

Blood pressure was measured after at least 5 min of rest in a quiet room using a mercury sphygmomanometer with an appropriate cuff. Systolic and diastolic blood pressures were taken at Korotkov sounds I and V.

#### **Statistical Analysis**

The statistical analysis was done using SPSS version 16.0 statistical analysis software. The values were represented in number (%) and mean  $\pm$  standard deviation. Student's t-test was used to test the significance of two means. For all cases, in which a statistical test was conducted, a P < 0.05 was considered to indicate a significant difference.

# RESULT

The results are depicted in the following tables

#### Table -1 Gender wise distribution of study population

Sex	Percentage of patients (N)
Male	59% (62)
Female	41 % (42)

# Table -2 Age wise distribution

Age group	Percentage of patients (N)
35 – 45 years	20 % (21)
45-55 years	50 % (52)
55 years onwards	30 %(31)

# Table – 3 Criteria for Vitamin D deficiency

Criteria	Blood levels of vitamin D	Percentage of patients (N)
Vitamin D deficiency	<20 ng/mL	88.46 %(92)
Vitamin D insufficiency	20-30 ng/ml	11.54%(12)

# Table – 4 Corrected levels of Vitamin D after supplementation

Vitamin D levels	Percentage of patients (N)
20-40ng/mL	81.8(85)
40-50ng/mL	18.2(19)

# Table -5 Changes in blood pressure after vitamin D supplementation

HUMAN

Blood pressure	Group 1- (Only antihypertensives) ( N=50)		Group 2- (Antihypertensives+ Vitamin D)( N=54)	
Systolic	Baseline	Post drug	Baseline	Post drug
B.P. mmHg	141.8±2.2	141.3±2.8	142.6± 1.92	$139.1 \pm 2.1*(p{<}0.05)$
Diastolic B.P. mmHg	81.6±2.2	81.2 ±2.5	82.5± 2.6	81.0 ± 2.9

\*statistically significant

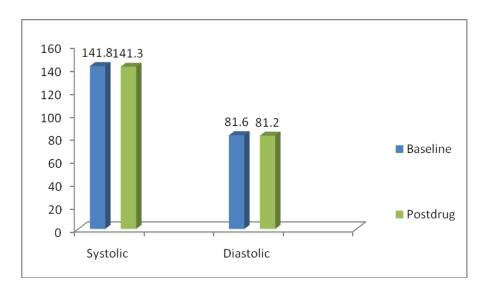
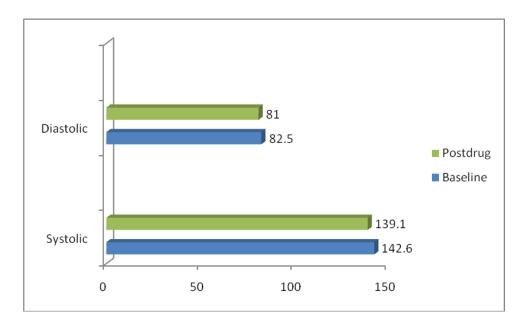
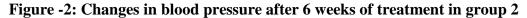


Figure -1 Changes in blood pressure after 6 weeks of treatment in group 1





#### DISCUSSION

Vitamin D deficiency is an emerging risk factor for multiple co-morbidities worldwide, despite abundant sunshine. So far, various studies have been done to prove an association between Vitamin D deficiency and HTN. This relationship has already been established in the Western population but needs further validation in the Indian scenario. [12-13]. Though there are conflicting results of vitamin D supplementations on blood pressure. Wu *et al.* performed a meta-analysis from four randomized controlled trials of oral vitamin D supplementation in BP. They found that vitamin D supplementation significantly reduced systolic BP by 2.44

mmHg, but not diastolic BP(14). Witham *et al.* examined eight randomized controlled trials in participants with mean baseline BP >140/90 mmHg, showing a non-significant reduction in systolic BP and a small significant reduction in diastolic BP (3.1 mmHg) (15).

Pittas *et al.*(16) investigated the role of vitamin D or UVB radiation in BP regulation in 10 trials and found no significant effect of vitamin D on BP. However, when limiting their analyses to studies that used higher doses of vitamin D supplementation (at least 1,000 IU/day), they were able to detect a small but statistically significant effect.

Because high blood pressure (BP) has emerged as the leading risk factor for the global disease burden, it is important to evaluate whether vitamin D has a beneficial effect on lowering BP to clarify the potential role of vitamin D for public health (17).Several randomized controlled trials (RCTs) on vitamin D supplementation and BP have already been performed as mentioned above but have shown inconsistent results. Since there is lack of knowledge in this field. We conducted this study to evaluate the role of vitamin D in reduction of blood pressure in hypertensive patients.

The study was conducted in D.Y.Patil university school of Medicine & Hospital, Navi-Mumbai in the outpatient Department of Medicine for a period of 1 year after getting clearance from the Institutional ethics committee. 104 hypertensive subjects with vitamin D deficiency were enrolled in the study after taking an informed consent. The study population was randomly divided I two groups. Group, I consisted of 50 patients who were receiving conventional antihypertensive agents only. While Group II included 54 patients receiving Vitamin D3 60,000IU once a week for 6 weeks along with conventional antihypertensive agents. As shown in Table-1, Demographic data of our study shows that male population was 59% & 41 % belongs to female which is consistent with Priya, et al.(18) Vitamin D and hypertension, March 2017. As depicted in Table -2, 20 % study population was from 35 – 45 years while 50 % patients were from Age 45-55 years & 30 % were belonging to 55 on wards group. This could be because of high prevalence of hypertension in late middle age group.Low vitamin D levels have been associated with increased prevalence of systemic hypertension, 2017 Mehta et al.(19). We have measured the vitamin D levels at baseline for enrollment of deficient patient in the study & at the end of 6 weeks. The results are as shown in Table 3 & 4 & with this dose, there is correction to the normal level.

Several mechanisms have been proposed to explain blood pressure lowering effects of Vitamin D. As an environmental risk factor, vitamin D deficiency is highly likely to be an important trigger to shift the unstable balance between vasoconstriction and vasodilation signaling in favor of vasoconstriction, leading to HTN in vulnerable middle-aged people. The antihypertensive effect of vitamin include suppression of the RAAS, renoprotective effects including anti-proteinuric and anti-inflammatory effects, direct effects on endothelial cells and calcium metabolism, inhibition of growth of vascular smooth muscle cells & prevention of secondary hyperparathyroidism(20,21,22.).

In accordance with various studies Goel *et.al*, (Systolic blood pressure from 149.1  $\pm$  0.88 to141.6  $\pm$  0.92\*,fall by 7.5 mmHg& no change in diastolic blood pressure) Carrara *et al* (Systolic137.4  $\pm$  1.8 , 134.8  $\pm$  2.3,fall by 2.6 & Diastolic from81.6  $\pm$  1.8 to 81 $\pm$  1.6), Larsen, *et al.* (Systolic B.PDecreased by 7mmHg, Diastolic B.P. Decreased by 2 mmHg ) & Pfeiffer and colleagues,2001 (Systolic7.4 mmHg, Diastolic No change).

As shown in Table -5 & Figure 1 & 2, in the present study we have noted a statistically significant fall in systolic blood pressure in group 2 from  $142.6\pm 1.92$  to  $139.1\pm 2.1*(p<0.05)$ . There is also an insignificant fall in diastolic blood pressure from  $82.5\pm 2.6$  to  $81.0\pm 2.9$ .

#### CONCLUSION

From the above study, it is clear that Vitamin D supplementation has a role in the regulation of blood pressure and that it should be supplemented with the antihypertensive drugs to the patients with hypertension. However, larger randomized studies are needed to confirm these potential findings.

#### REFERENCES

1. Gu JW, Bailey AP, Tan W, Shparago M, Young E: Long-term high-salt diet causes hypertension and decreases renal expression of vascular endothelial growth factor in Sprague-Dawley rats. J Am SocHypertens. 2008, 2:275–85. 10.1016/j.jash.2008.03.001

2. Autier P, Gandini S. Vitamin D supplementation and total mortality: a meta-analysis of randomized controlled trials. Arch Intern Med 2007; 167:1730–1737.2. Anderson JL, May HT, Horne BD, Bair TL, Hall NL, Carlquist JF, et al

3. Relation of vitamin D deficiency to cardiovascular risk factors, disease status, and incident events in a general healthcare population. Am J Cardiol 2010; 106:963–968.

4. Burgaz A, Orsini N, Larsson SC, Wolk A. Blood 25-hydroxyvitamin D concentration and hypertension: a meta-analysis. J Hypertens 2011; 29:636–645.

5. Fung GJ, Steffen LM, Zhou X, Harnack L, Tang W, Lutsey PL, et al. Vitamin D intake is inversely related to risk of developing metabolic syndrome in African American and white men and women over 20 y:the Coronary Artery Risk Development in Young Adults study. Am J Clin Nutr 2012; 96:24–29.

6. Chiu KC, Chu A, Go VL, Saad MF. Hypovitaminosis D is associated with insulin resistance and beta cell dysfunction. Am J Clin Nutr 2004;79:820–825.

7. Muscogiuri G, Sorice GP, Ajjan R, Mezza T, Pilz S, Prioletta A, et al. Canvitamin D deficiency cause diabetes and cardiovascular diseases?Present evidence and future perspectives. NutrMetabCardiovascDis 2012; 22:81–87.

8. Schleithoff SS, Zittermann A, Tenderich G, Berthold HK, Stehle P, Koerfer R. Vitamin D supplementation improves cytokine profiles in patients with congestive heart failure: a double-blind, randomized, placebo-controlled trial. Am J Clin Nutr 2006; 83:754–759.

9. Al Mheid I, Patel RS, Tangpricha V, Quyyumi AA. Vitamin D and cardiovascular disease: is the evidence solid? Eur Heart J 2013;34:3691–3698.

10. Motiwala SR, Wang TJ. Vitamin D and cardiovascular risk. CurrHypertensRep 2012; 14:209-218).

11. Holick MF. Vitamin D status: measurement, interpretation, and clinical application. Ann Epidemiol. 2009;19:73–8. [PMC free article] [PubMed]19.

12. Autier P, Boniol M, Pizot C, Mullie P. Vitamin D status and ill health: a systematic review. Lancet Diabetes Endocrinol. 2014;2:76-89. doi:10.1016/S2213-8587(13)70165-7.

13. Rosen CJ, Adams JS, Bikle DD, Black DM, Demay MB, Manson JE, Murad MH, Kovacs CS. The nonskeletal effects of vitamin D: an endocrine Society scientific statement. Endocr Rev. 2012;33:456-492. doi: 10.1210/er.2012-1000.

14..Wu SH, Ho SC, Zhong L. Effects of vitamin D supplementation on blood pressure. Southern medical journal. 2010; 103:729-

15. Witham MD, Nadir MA, Struthers AD. Effect of vitamin D on blood pressure: a systematic review and meta-analysis. Journal of hypertension. 2009; 27:1948–54. [PubMed: 19587609]

16. Vitamin D and Cardiometabolic Outcomes: A Systematic Review, Anastassios G. Pittas, Ann Intern Med. 2010 Mar 2; 152(5): 307–314.

17.Lim SS, Vos T, Flaxman AD, et al. A comparative risk assessment of burden of disease and injury attributable to 67 risk factors and risk factor clusters in 21 regions, 1990–2010: a systematic analysis for the Global Burden of Disease Study 2010. *Lancet*. 2012;380:2224–2260. doi: 10.1016/S0140-6736(12)61766-8.)

18. Priya, et al.: Vitamin D and hypertension, 2017 Heart India | Published by Wolters Kluwer - Medknow

19. Mehta V, Agarwal S (February 17, 2017) Does Vitamin D Deficiency Lead to Hypertension?. Cureus 9(2): 1038. DOI 10.7759/cureus.1038

20.N. Aggarwal, J. P. Reis, and E. D.Michos, "Vitamin D deficiency and its implications on cardiovascular disease," *Current Cardiovascular Risk Reports*, vol. 4, no. 1, pp. 68–75, 2010

21. S. Pilz, A. Tomaschitz, E. Ritz, and T. R. Pieber, "Vitamin D status and arterial hypertension: a systematic review," *Nature Reviews. Cardiology*, vol. 6, no. 10, pp. 621–630, 2009.

22. K. Kienreich, A. Tomaschitz, N. Verheyen et al., "VitaminDand cardiovascular disease," *Nutrients*, vol. 5, no. 8, pp. 3005–3021, 2013.